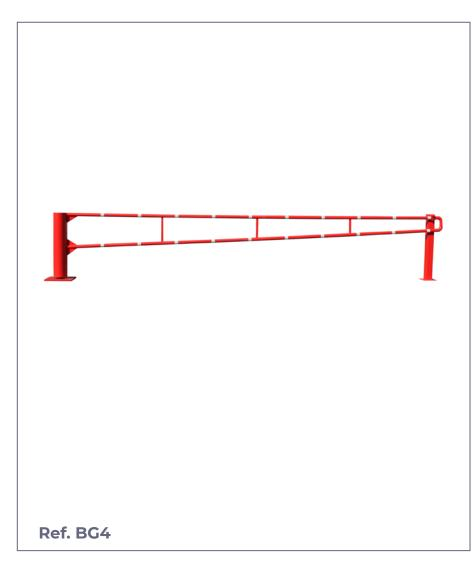


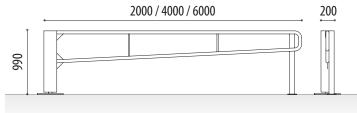
ROTATING MANUAL BARRIER

BG (REINFORCED RANGE)



MEASURES:

Width: 200 mm. Height: 990 mm. Lenght: 2000 / 4000 / 6000 mm.



Model BG reinforced rotating manual barrier built with iron tube (different diameters depending on the model) and bottom plate to fix to the ground.

Red lacquered iron tube pole and Level II reflective tapes.

Ideal to facilitate the opening and closing of car parks and private accesses.

STANDARD MODELS:	
------------------	--

2 meters	ef. BG2
4 meters	ef. BG4
6 meters	ef. BG6







Barrier turning opening up to 360°.

On request, an accessory can be manufactured to anchor the opening degrees every 5°.

🌐 www.adourbanfurniture.com | 🕸 +34 93 116 29 75 / +34 93 456 03 03



ROTATING MANUAL BARRIER

BGE (ECONOMIC RANGE)



Economic rotating manual barrier model BGE built with iron tube (different diameters depending on the model) and bottom plate to fix to the ground.

Red lacquered iron tube pole and Level 2 reflective tapes.

Ideal to facilitate the opening and closing of car parks and private accesses.

STANDARD MODELS:

2 meters Ref. BGE2
4 meters Ref. BGE4
6 meters Ref. BGE6

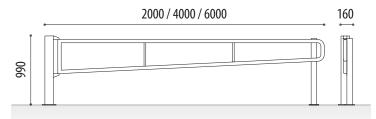
OPTIONAL:

- Rotating Barrier Anchor Template Supplement. Ref. SUPPBG

Barrier turning opening up to 90°.

MEASURES:

Width: 160 mm. Height: 990 mm. Lenght: 2000 / 4000 / 6000 mm.





🌐 www.adourbanfurniture.com

🌑 +34 93 116 29 75 (International) | +34 93 456 03 03 (Spanish)

🟹 info@adourbanfurniture.com